VOLVO



Volvo Wheel Loaders 19-21.6 t 244 hp



Volvo Construction Equipment

L120H

Fork applications, rehandling, waste & recycling, log handling, agriculture. This medium-sized Volvo Wheel Loader is ready for all, and more.



Made to move

Boasting a higher tipping load, more powerful engine, optimized transmission with new OptiShift option and new electric servo controls, the L120H wheel loader delivers up to 28% greater fuel efficiency than the L120F/L120Gz models, along with up to 12% increased productivity. What's more, a set of comfort and uptime-enhancing features further help to lower total cost of ownership.



- Fuel efficiency
- OptiShift transmission with lockup (option)
- Reverse By Braking
- Rimpull control
- Eco pedal
- Dry P-brake

Productivity

- Higher tipping load: up 3%/6% compared to L120F/L120Gz
- 5% more engine power
- 17 mm higher pin
- Unique Torque Parallel linkage
- Tailored application packages
- Range of matched Volvo Attachments



Operator comfort

- Removed main switch, ignition key activates and powers the machine
- Adjustable armrest and levers, attached to the seat
- Choice of three hydraulic response modes
- · Boom and bucket leveling functions
- Choice of single or multi levers
- Comfort Drive Control, Collision Mitigation System (options)



Load Assist suite of apps (option)

- On-Board Weighing
- Operator Coaching
- Tire Pressure Monitoring System
- When fitted, the rearview camera & radar detect system are displayed into the Volvo Co-Pilot

Uptime

- Removed main switch = no risk of flat battery because left on
- Delayed engine shutdown reduces wear (option)
- Maintenance-free rear axle cradles
- Brake wear indicators



Serviceability

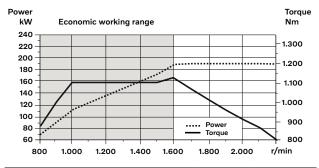
- Electrically-operated engine hood with large opening
- Hydraulic opening of tilting cab, to either a 30° or 70°
- Slidable cooler installation
- Lockout-tagout (LOTO) functionality on service switch
- Electric fuel priming pump
- Drain/fill connector for hydraulic oil

Volvo L120H in detail

Engine

8 litre, 6-cylinder in-line turbocharged diesel engine with an advanced common rail fuel injection system. Fuel is distributed under high pressure from a high-pressure accumulator. One camshaft- driven high pressure pump delivers the fuel to the rail and then to the electronically operated fuel injectors via high pressure pipes.

Engine	Volvo	D8L
Max. power at	r/min	1700 - 2240
SAE J1995 gross	kW	180
	hp	245
ISO 14396 gross	kW	190
	hp	258
ISO 9249, SAE J1349 net	kW	190
	hp	243
Max. torque at	r/min	1600
SAE J1995 gross	Nm	3 496
ISO 9249, SAE J1349 net	Nm	1 125
Economic working range	r/min	800 - 1 600
Displacement	I	7.8



Drivetrain

Torque converter: Single-stage.

Transmission: Volvo countershaft transmission with single lever control. Fast and smooth shifting of gears with Pulse Width Modulation (PWM) valve. Transmission: Volvo Automatic Power Shift (APS) with fully automatic shifting 1-4 and mode selector with 4 different gear shifting programs, including AUTO. Also equipped with Rimpull control to avoid wheel spin and optimize bucket filling. OptiShift transmission is also available as an option (HTL 206E).

Axles: Volvo fully floating axle shafts with planetary hub reductions and cast steel axle housing. Fixed front axle and oscillating rear axle. 100% differential lock on the front axle. Optional: Limslip rear.

Transmission	Volvo	HTE 206F
Torque multiplication, stall ratio		2.47:1
Maximum speed, forward/reverse		
1st gear	km/h	7.2
2nd gear	km/h	13.6
3rd gear	km/h	28.1
4th gear	km/h	40
4th gear limited by ECU - Local restrictions may	apply.	
Measured with tires		750/65R25
Front axle/rear axle		AWB 31/AWB 30
Rear axle oscillation	±°	13
Ground clearance	mm	435
at oscillation	0	13

Electrical system

Central warning system: Contronic electrical system with central warning light and buzzer for following functions: - Serious engine fault -Low steering system pressure - Over speed warning engine - Interruption in communication (computer fault) Central warning light and buzzer with the gear engaged for the following functions. - Low engine oil pressure - High engine oil temperature - High charge air temperature - Low coolant level - High coolant temperature - High crank case pressure -Low transmission oil pressure - High transmission oil temperature - Low brake pressure - Engaged parking brake - Fault on brake charging - Low hydraulic oil level - High hydraulic oil temperature - Overspeeding in engaged gear - High brake cooling oil temperature front and rear axles

Voltage	V	24
Batteries	V	2 x 12
Battery capacity	Ah	2 x 170
Cold cranking capacity, approx	А	1000
Alternator rating	W/A	3 479/130
Starter motor output	kW	5.5

Brake system

Service brake: Volvo dual-circuit system with nitrogen-charged accumulators. Outboard-mounted hydraulically operated, fully sealed oil circulation-cooled wet disc brakes. The operator can select automatic declutch of the transmission when braking using Contronic. Parking brake: Fully sealed, wet multi-disc brake built into the transmission. Applied by spring force and electro-hydraulically released with a switch on the instrument panel. Secondary brake: Dual brake circuits with rechargeable accumulators.

Either one circuit or the parking brake fulfills all safety requirements Standard: The brake system complies with the requirements of ISO 3450. Number of brake discs per wheel

Accumulators	1	3 x 1.0
Accumulators for parking brake	l	1 x 1.0

Cab

Instrumentation: All important information is centrally located in the operator's field of vision. Display for Contronic monitoring system. Heater and defroster: Heater coil with filtered fresh air and fan with auto and manual(11 speed) setting. Defroster vents for all window areas. Operator's seat: Operator's seat with adjustable suspension and retractable seatbelt. The seat is mounted on a bracket on the rear cab wall and floor. The forces from the retractable seatbelt are absorbed by the seat rails. Standard: The cab is tested and approved according to ROPS (ISO 3471, SAE J1040), FOPS (ISO 3449). The cab meets with requirements according to SAE J386 ("Operator Restraint System"). Refrigerant of the type R134a is used when this machine is equipped With air conditioning. Contains fluorinated greenhouse gas R134a, Global Warming Potential 1.430 t CO₂-eq.

5		
Emergency exit: Use emergency hammer t	o break window	
Ventilation	m³/min	9
Heating capacity	kW	16
Air conditioning (optional)	kW	7.5

Lift Arm System

Torque Parallel linkage (TP-linkage) with high breakout torque and parallel movement throughout the entire lifting range.

Lift cylinders		2
Cylinder bore	mm	150
Piston rod diameter	mm	80
Stroke	mm	676
Tilt cylinder		1
Cylinder bore	mm	210
Piston rod diameter	mm	110
Stroke	mm	412

Hydraulic system

System supply: Two load-sensing axial piston pumps with variable displacement. The steering system always has priority. Valves: Double-acting 2-spool valve. The main valve is controlled by a 2-spool pilot valve.

2-spool pilot valve. Lift function: The valve has four positions; raise, hold, lower and floating position. Inductive/magnetic automatic boom kickout can be switched on and off and is adjustable to any position between maximum reach and full lifting height. Tilt function: The valve has three functions including rollback, hold and dump. Inductive/magnetic automatic tilt can be adjusted to the desired bucket and

bucket angle.

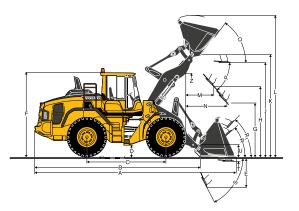
Cylinders: Double-acting cylinders for all functions **Filter:** Full flow filtration through 10 micron (absolute) filter cartridge.

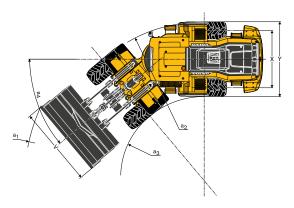
Working pressure maximum, pump 1 for working hydraulic system	MPa	29.0 ± 0.5
Flow	l/min	128
at	MPa	10
engine speed	r/min	1900
Working pressure maximum, pump 2 for steering-, brake-, pilot- and working hydraulic system	MPa	31.0 ± 0.5
Flow	l/min	128
at	MPa	10
engine speed	r/min	1900
Working pressure maximum, pump 3 for brake- and cooling fan system	MPa	21.0 ± 0.5
Flow	l/min	128
at	MPa	10
engine speed	r/min	1900
Pilot system, working pressure	MPa	3.5 ± 0.5
Cycle times		
Lift	S	5.4
Tilt	s	2.1
Lower, empty	S	2.5
Total cycle time	s	10

Steering System		
Steering system: Load-sensing hydrostatic a System supply: The steering system has prior axial piston pump with variable displacement Steering cylinders: Two double-acting cylind	prity feed from a	
Steering cylinders		2
Cylinder bore	mm	75
Rod diameter	mm	50
Stroke	mm	486
Working pressure	MPa	26.5
Maximum flow	l/min	128
Maximum articulation	±°	40
Service Refill		
opening angle giving excellent access to the Fluid filters and component breather air filte		
intervals. A quick-fit adapter on the hydraulic hydraulic oil fill. Possibility to monitor, log and analyze data t	·	faster
hydraulic oil fill.	·	faster
hydraulic oil fill. Possibility to monitor, log and analyze data t	·	faster bleshooting.
hydraulic oil fill. Possibility to monitor, log and analyze data t Fuel tank	·	faster bleshooting. 270
hydraulic oil fill. Possibility to monitor, log and analyze data t Fuel tank Engine coolant	·	faster bleshooting. 270 38
hydraulic oil fill. Possibility to monitor, log and analyze data t Fuel tank Engine coolant Hydraulic oil tank Transmission oil Engine oil	o facilitate troub I I	aster bleshooting. 270 38 140
hydraulic oil fill. Possibility to monitor, log and analyze data t Fuel tank Engine coolant Hydraulic oil tank Transmission oil Engine oil Axle oil front	o facilitate troub I I	faster bleshooting. 270 38 140 38
hydraulic oil fill. Possibility to monitor, log and analyze data t Fuel tank Engine coolant Hydraulic oil tank Transmission oil Engine oil	o facilitate troub I I I I I	faster 270 38 140 38 30
hydraulic oil fill. Possibility to monitor, log and analyze data t Fuel tank Engine coolant Hydraulic oil tank Transmission oil Engine oil Axle oil front	o facilitate troub I I I I I I	Faster 270 28 140 38 30 30 36
hydraulic oil fill. Possibility to monitor, log and analyze data t Fuel tank Engine coolant Hydraulic oil tank Transmission oil Engine oil Axle oil front Axle oil rear	o facilitate troub I I I I I I I I	Faster 270 28 140 38 30 30 36
hydraulic oil fill. Possibility to monitor, log and analyze data t Fuel tank Engine coolant Hydraulic oil tank Transmission oil Engine oil Axle oil front Axle oil rear Sound Level	o facilitate troub I I I I I I I I	Faster 270 28 140 38 30 30 36
hydraulic oil fill. Possibility to monitor, log and analyze data t Fuel tank Engine coolant Hydraulic oil tank Transmission oil Engine oil Axle oil front Axle oil rear Sound Level Sound level in cab according to ISO 6396/5	o facilitate troub I I I I I I SAE J2105 dB	Faster 270 38 140 38 30 36 41

Specifications

		L120H				
ires 23.5	R25 L3	Standard boom	Long boom			
В	mm	6 660	7 140			
С	mm	3 200	3 200			
D	mm	430	430			
F	mm	3 380	3 380			
G	mm	2 132	2 132			
J	mm	3 770	4 280			
K	mm	4 100	4 610			
0	٥	54	54			
P _{max}	o	50	50			
2	o	42	43			
R,*	٥	45	48			
5	o	68	64			
Г	mm	108	157			
J	mm	450	580			
х	mm	2 070	2 070			
Y	mm	2 670	2 670			
Z	mm	3 330	3 330			
12	mm	5 730	5 730			
93	mm	3 060	3 060			
a 4	±°	40	40			
		With 3.4 m ³ S	STE H T bucket			



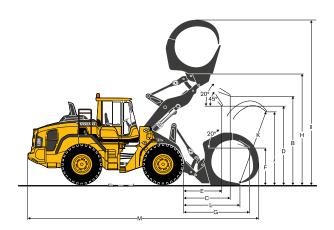


* Carry position SAE

Where applicable, specifications and dimensions are according to ISO 7131, SAE J732, ISO 7546, SAE J742, ISO 14397, SAE J818.

L120H Log Loader Grapple: WLA80832 Operating weight (incl. logging cw 685 kg): 20 840 kg Operating load: 7 050 kg

Dimensions	5	
		L120H
		Tires: 750/65 R25
А	m²	2.4
В	mm	3 550
С	mm	1 890
D	mm	2 920
E	mm	1 500
F	mm	1 530
G	mm	2 790
Н	mm	4 660
1	mm	6 690
J	mm	2 790
К	mm	2 990
L	mm	2 150
Μ	mm	8 930



L120H					-						
Tires 23.5R25 XHA2 L3		REHAN	IDLING*	GENERAL PURPOSE				ROCK**	LIGHT MATERIAL		LONG BOOM***
			Ø		Ø.		ØØ				Ø E
		3.8 m ³ STE P BOE	3.8 m ³ STE H BOE	3.4 m ³ STE P T	3.4 m ³ STE H T	3.6 m ³ STE P BOE	3.6 m ³ STE H BOE	3.0 m ³ SPN P T SEG	5.5 m ³ LM H	9.5 m ³ LM H	3.4 m ³ STE H T
Volume, heaped ISO/SAE	m³	3.8	3.8	3.4	3.4	3.6	3.6	3.0	5.5	9.5	3.4
Volume at 110% fill factor	m³	4.2	4.2	3.7	3.7	4.0	4.0	3.3	6.1	10.5	3.7
Static tipping load, straight	kg	15 640	14 780	14 590	13 910	14 540	13 870	14 900	13 050	13 160	-2 580
at 35° turn	kg	13 860	13 060	12 940	12 310	12 900	12 270	13 220	11 490	11 560	-2 350
at full turn	kg	13 330	12 550	12 460	11 840	12 410	11 800	12 720	11 030	11 090	-2 290
Breakout force	kN	163.7	151.9	173.7	160.3	168.8	156.1	150.5	121.6	106.1	+5
A	mm	8 210	8 310	8 240	8 350	8 160	8 270	8 470	8 690	8 980	+500
E	mm	1300	1400	1330	1430	1260	1360	1520	1730	2 000	+20
н	mm	2 840	2 700	2 820	2 750	2 870	2 800	2 690	2 470	2 270	+510
L	mm	5 710	5 770	5 520	5 590	5 570	5 640	5 690	5 900	6 070	+510
Μ	mm	1250	1230	1 270	1350	1 2 2 0	1300	1450	1560	1760	-30
N	mm	1820	1 710	1830	1870	1 810	1850	1930	1890	1 910	+450
V	mm	3 000	3 000	3 000	3 000	3 000	3 000	2 880	3 000	3 400	0
a1 clearance circle	mm	13 040	13 090	13 060	13 110	13 010	13 060	13 100	13 330	13 880	+480
Operating weight	kg	20 210	20 510	19 390	19 610	19 410	19 630	20 390	20 030	20 250	+280

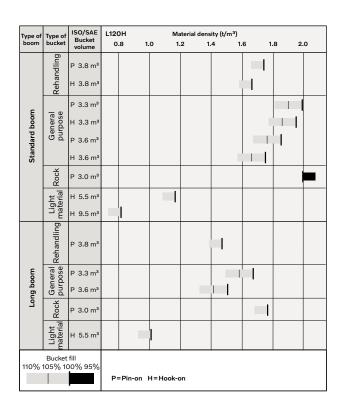
* Measured with additional rehandling counterweight | ** With MICHELIN 23,5R25 XMINE D2 Pro L5 Tire | *** Compared to GP 3.4 m³ STE H T bucket

Bucket Selection Chart

The chosen bucket is determined by the density of the material and the expected bucket fill factor. The actual bucket volume is often larger than the rated capacity, due to the features of the TP linkage, including an open bucket design, good rollback angles in all positions and good bucket filling performance. The example represents a standard boom configuration. Example: Sand and gravel. Fill factor ~ 105%. Density 1.6 t/m³. Result: The 3.4 m³ bucket carries 3.6 m³. For optimum stability always consult the bucket selection chart.

Material	Bucke	t fill, %	Material density, t/ m ³	ISO/SAE bucket volume, m ³	Actual volume, m ³
Earth/Clay	~ 110	\bigcirc	1.8 1.6	3.3 3.6	3.6 3.9
Sand/ Gravel	~ 105	\bigcirc	1.8 1.6	3.3 3.6	3.5 3.8
Aggregate	~ 100	\bigcirc	1.8 1.6	3.8	3.8
Rock	≤100	\bigtriangledown	1.7	3.0	3.0

The size of rock buckets is optimized for optimal penetration and filling capability rather than the density of the material.



Supplemental Operating Data					
Tires 23.5 R25 L3		Standard boom		Long boom	
		23.5 R25 L5	750/65 R25	750/65 R25	
Width over tires	mm	+30	+200	+200	
Ground clearance	mm	+50	0	0	
Tipping load, full turn	kg	+450	+380	+330	
Operating weight	kg	+670	+640	+640	

Equipment

STANDARD EQUIPMENT	STANDARD EQUIPMENT		
Engine	Contronic monitoring system		
Three stage air cleaner, pre-cleaner, primary and secondary filter	Monitoring and logging of machine data		
Indicator for coolant level	Contronic display		
Preheating of induction air	Fuel consumption		
Fuel pre-filter with water trap	Ambient temperature		
Fuel filter	Clock		
Electric fuel prime pump	Test function for warning and indicator lights		
Crankcase breather oil trap	Brake test		
Exterior radiator air intake protection	Test function, sound level at max fan speed		
Drivetrain	Warning and indicator lights:		
Automatic Power Shift	Battery charging Parking brake		
Fully automatic gearshifting, 1-4	5		
PWM-controlled gearshifting	Warning and display message: Engine coolant temperature		
Forward and reverse switch by hydraulic lever console	Charge-air temperature Engine oil temperature Engine oil pressure		
Rimpull control			
Indicator glass for transmission oil level	Transmission oil temperature		
Differentials: Front, 100% hydraulic diff lock. Rear, conventional.	Transmission oil pressure Hydraulic oil temperature		
Electrical system	Brake pressure		
24 V, pre-wired for optional accessories	Parking brake applied		
Alternator 24 V / 130 A / 3 479 W	Brake charging Overspeed at direction change		
Battery disconnect (service) switch	Axle oil temperature		
Fuel gauge	Steering pressure		
Hour meter	Crankcase pressure Attachment lock open		
Electric horn	Safety Belt Warning		
Instrument cluster: Fuel level Transmission temperature Coolant temperature Instrument lighting Lighting:	Level warnings: Fuel level Engine oil level Engine coolant level Transmission oil level Hydraulic oil level Washer fluid level		
Twin halogen front headlights with high and low beams Parking lights Double brake and tail lights Turn signals with flashing hazard light function Halogen work lights (2 front and 2 rear)	Engine torque reduction in case of malfunction indication: High engine coolant temperature High engine oil temperature Low engine oil pressure High crankcase pressure High charge-air temperature Engine shutdown to idle in case of malfunction indication: High transmission oil temperature		
	Slip in transmission clutches Keypad, background lit		
	Start interlock when gear is engaged		
	Hydraulic system		
	Main valve, double acting 2-spool with hydraulic pilots		
	Veriable displacement evid sister surgers (2) for		

Variable displacement axial piston pumps (3) for:

Secondary steering with automatic test function

Quick hydraulic oil fill

Hydraulic oil cooler

Electro-hydraulic servo controls Electronic hydraulic lever lock Automatic boom kick-out Automatic bucket positioner Double-acting hydraulic cylinders Indicator glass for hydraulic oil level

Working hydraulics, Pilot hydraulics and Brake system
 Working hydraulics, Pilot hydraulics, Steering and Brake system
 Cooling fan and Brake system

STANDARD EQUIPMENT
Brake system
Dual brake circuits
Dual brake pedals
Secondary brake system
Parking brake, electro-hydraulic
Brake wear indicators
Cab
ROPS (ISO 3471), FOPS (ISO 3449)
Harness Anchor Points
Single key kit door/start
Acoustic inner lining
Cigarette lighter, 24 V power outlet
Lockable door
Cab heating with fresh air inlet and defroster
Fresh air inlet with two filters
Automatic heat control
Floor mat
Dual interior lights
Interior rear-view mirrors
Dual exterior rear-view mirrors
Sliding window, right side
Tinted windshield glass
Retractable seatbelt (SAE J386)
Adjustable steering wheel
Storage compartment
Document pocket Sun visor
Beverage holder Windshield washer front and rear
Windshield wipers front and rear
Interval function for front and rear wipers
Service and maintenance
Engine oil remote drain and fill Transmission oil remote drain and fill
Lubrication manifolds, ground accessible
Pressure check connections: transmission and hydraulic, quick-connects
Quick-fit hydraulic oil fill
Tool box, lockable
External equipment
Orange hand rails
Fenders, front and rear
Viscous cab mounts
Rubber engine and transmission mounts
Frame, joint lock
Vandalism lock prepared for Engine compartment Radiator grille
Lifting eyes
Tie-down eyes
Fabricated counterweight
Counterweight, pre-drilled for optional guards

Equipment

OPTIONAL EQUIPMENT	OPTIONAL EQUIPMENT		
Engine	Electrical system		
Air pre-cleaner, cyclone type	Anti-theft device		
Air pre-cleaner, oil-bath type	Halogen Economy package		
Air pre-cleaner, turbo type II	Halogen Feature package		
Air pre-cleaner, turbo type III	Halogen Power package		
Engine auto shutdown	Headlights, assymetric left, halogen		
Engine delayed shutdown	Working lights, attachments, halogen		
Engine block heater	LED Economy package		
Fuel fill strainer	LED Feature package		
Fuel heater	LED Power package		
Hand throttle control	LED Intense package		
Max. fan speed, hot climate	Alarm kit, anti-theft function in WECU		
Radiator, corrosion-protected	Battery disconnect switch, additional in cab		
Reversible cooling fan	Emergency stop		
Reversible cooling fan and axle oil cooler	Locking device, Tag out Lock out		
Wheels and tires	License plate holder, lighting		
23.5 R25	Rear view camera, monitor		
750/65 R25	Rear view mirrors, el.adjusted and heated		
Drivetrain	Rear view mirrors, long arm right		
Oil cooler and filter front & rear axle	Rear view mirrors, el.adjusted and heated, long arm right		
OptiShift transmission with Lock-up RBB	Reduced function working lights, reverse gear activated		
Diff lock front 100%, Limited Slip rear	Reverse alarm, audible		
Agri power-shift / lock-up 1-4	Reverse alarm, white noise		
Speed limiter	Dual LED reversing strobe lights		
Stainless steel, brake lines	Seatbelt indicator, external		
	Shortened headlight support brackets		
	Side marker lamps		
	Warning beacon LED		
	Warning beacon LED automatic		
	Electrical distribution unit 24 volt		
	Load Assist		

Radar detect system Collision Mitigation System

Parking brake alarm, audible for air susp seats

Hydraulic constant flow control with detent for 3rd function

Single lever control, hydraulics 2 functions Single lever control, hydraulics 3 functions Single lever control, hydraulics 4 functions

Jump start connector, ISO-Type

Rearview camera in Co-Pilot OnBoard Weighing

OnBoard Weighing Task Mode Tire pressure monitoring system

Forward camera Dual forward cameras

Max Boom height Can Bus Interface Delayed Engine Shutdown Co-Pilot available

Connected Map Operator Coaching Start Operator Coaching Advanced

Hydraulic system Boom suspension system Separate attachment locking Arctic kit, attachment locking hoses Boom cylinder hose and tube guards Hydraulic fluid, biodegradable, Volvo Hydraulic fluid, fire-resistant Hydraulic fluid, for hot climate Hydraulic 3rd function Hydraulic 3rd-4th function

OPTIONAL EQUIPMENT	OPTIONAL EQUIPMENT
Cab	Protective equipment
Anchorage for Operator's manual	Belly guard front
Automatic Climate Control, ACC	Belly guard rear
ACC control panel, with Fahrenheit scale	Cover plate, heavy-duty, front frame
Asbestos dust protection filter	Cover plate, rear frame
Ashtray	Cover plate, front/rear axle
Cab air pre-cleaner, cyclone type	Cab roof, heavy-duty
Carbon filter	Guards for front headlights
Cover plate, under cab	Guards for radiator grill
Lunch box holder	Guards for tail lights
Volvo Armrest, operator's seat, left	Windows, side and rear guards
Operator's seat, Mechanical ISRI, 2pt seat belt	Windshield guard
Operator's seat, Volvo Air Suspension, Heavy Duty, 2pt seat belt	Wheel/axle seal guards
Operator's seat, Volvo Air Suspension, 2pt seat belt	Corrosion protection, painting of machine
Operator's seat, Volvo Air Suspension, 3pt seat belt	Corrosion protection, painting of attachment bracket
Operator's seat, Comfort ISRI, 2pt seat belt	Bucket Teeth protection
Operator's seat, Comfort ISRI, 3pt seat belt	External equipment
Operator's seat, Premium ISRI, 2pt seat belt	Cab ladder, rubber-suspended
Operator's seat, Premium ISRI, 3pt seat belt	Deleted front mudguards & wideners rear
Radio installation kit incl. 12 volt outlet, left side	Handles on counterweight
Radio installation kit incl. 12 volt outlet, right side	Fire suppression system
Radio (with AUX, Bluetooth and USB connection)	Mudguards, full cover, rear for 80-series tires
DAB Radio	Mudguards, full cover, rear for 65-series tires
Subwoofer	Long boom
Steering wheel knob	Tow hitch
Sun blinds, rear windows	Other equipment
Sun blinds, side windows	Comfort Drive Control (CDC)
Timer cab heating	Counterweight, logging
Window, sliding, door	Counterweight, signal painted, chevrons
Universal door/ignition key	Reflecting stickers (decals), machine contour
Remote door opener	Reflecting stickers (stripes), machine contour Cab
Forward view mirrors	Option for machines without dinitrol
Cab heater power outlet 240 V	Noise reduction kit, exterior
Cab, Hot applications. Roof, steel	Sign, slow moving vehicle
Fire extinguisher cab	Sign, 50 km/h
Outside steel protection cab	Agriculture package
Rear view mirrors long arm, cab	Log Loader package
Reinforced windshield, flat	Rehandling package
ervice and maintenance	Scrap Handler package
Automatic lubrication system	Waste Handler package
Automatic lubrication system for long boom	Attachments
Grease nipple guards	Buckets:
Oil sampling valve	Rock straight or spade nose
Refill pump for grease to lube system	General purpose
Tool kit	Rehandling Light material
Wheel nut wrench kit	High tip
CareTrack, GSM, GSM/Satellite	Grading
	Wear parts:
Telematics, Subscription	Bolt-on and weld-on bucket teeth Segments
	Cutting edge in three sections, bolt-on
	Fork equipment
	Material handling arm

Snow plows Spreading bucket

Sweepers

Log grapples

Not all products are available in all markets. Under our policy of continuous improvement, we reserve the right to change specifications and design without prior notice. The illustrations do not necessarily show the standard version of the machine.

VOLVO